



Build The DCU That Is Right For You

The following steps have been created to allow you to build a DCU that fits your needs. Consult your local A.R.E. dealer for more details or with questions regarding any of the options shown here. Please mark clearly your DCU options.





Choose the HEIGHT of your DCU

Select the appropriate height for your application. Consider headroom, accessibility, and the amount of overall space you need.











23" - 29" 26" - 32"

Wedge Design

30" - 36"

Choose the COLOR and INTERIOR of your DCU

Choose from one of our standard colors or have your cap painted to match the truck manufacturer's paint code.





Light Gray



Painted to Match

Choose from our interior upgrade options based on your security, strength, and insulation needs.




Standard



Interior Skin Door Only



Interior Skin Complete Unit





Acrylic Fabric Liner Roof Only

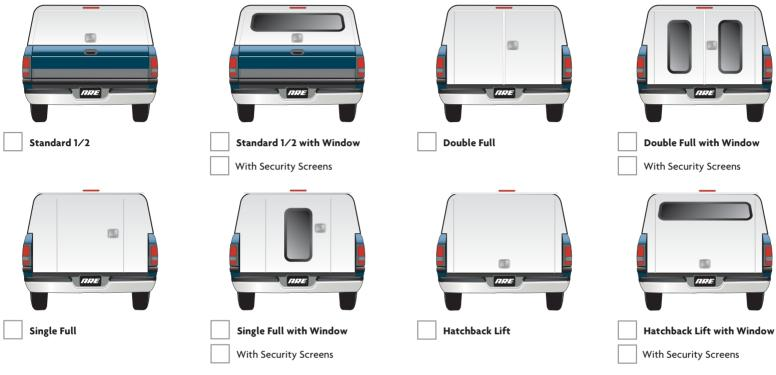


Acrylic Fabric Liner Complete Unit

3

Choose the REAR DOOR of your DCU

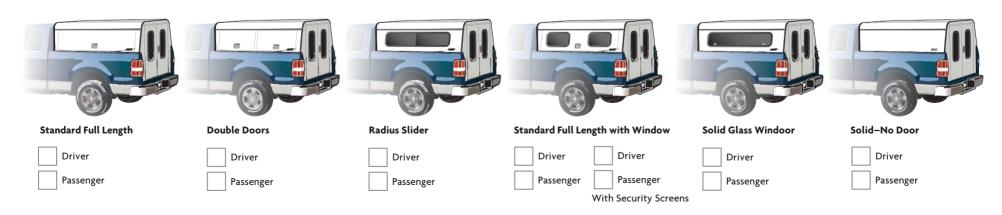
Choose the rear door and window option that provides the optimal accessibility on a daily basis.





Choose the SIDE OPTIONS of your DCU

To customize your DCU even further, you can choose different side options for the driver and passenger sides.



6

Choose the TOOLBOX OPTIONS and SHELVING OPTIONS for your DCU

You can have toolbox storage on either side, or an opening for easy access to your truck bed.

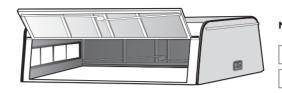
NOTE: Fabric liner not available on toolbox interiors.



Standard Toolbox

Driver

Passenger

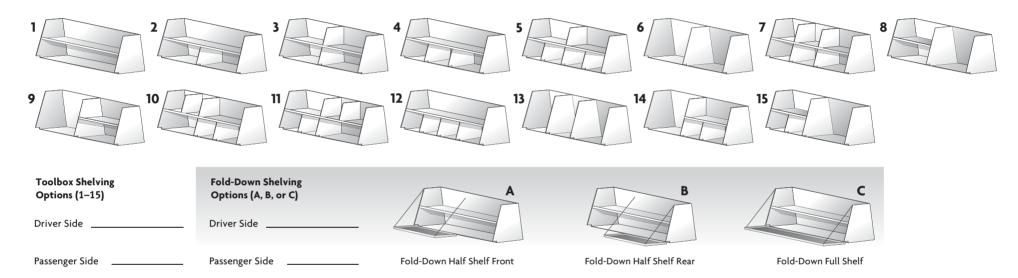


No Toolbox

Driver

Passenger

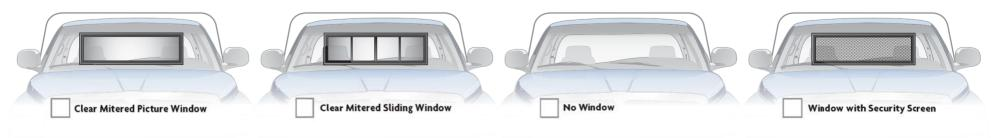
Choose one of the 15 toolbox shelving options shown below, a fold-down shelf for use on the job, or no shelves at all.





Choose the FRONT WINDOW OPTION of your DCU

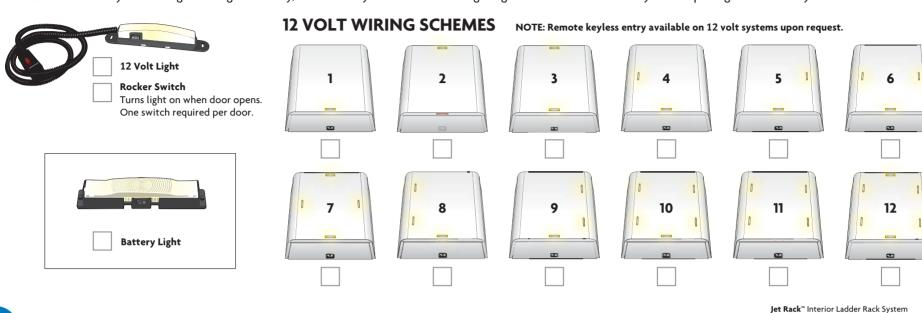
Choose the front window option based on your security, access, and visibility needs.



7

Choose the LIGHTING for your DCU

Consider where you need light for night visibility, as well as if you would like the lighting to come on automatically when opening the doors of your DCU.





Choose an A.R.E. manufactured welded aluminum ladder rack or a commercial-grade steel locking ladder rack, based on your needs.



No Ladder Rack



Ladder Rack
with Center Support
and Third Leg



Ladder Rack
with Two Center Supports
and Third Leg



Ladder Rack
Double Locking



Heavy-duty Rack System

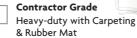
9 Choose a BEDSLIDE™ storage system for your DCU

Choose a BedSlide option based on your needs.











Deluxe Commercial Units

DCU

Commercial strength. **Automotive quality.**

OPTIONS

Height

A.R.E. has four standard

heights plus three wedge

heights to meet your specific

capacity needs.

- Rear Doors

 A.R.E. offers four door styles to meet your rear access needs.
- 3 Side Tool Bins
 Tool bins are made of .036
 galvanized steel with a baked
 white top coat. The bins can
 be customized to include
 dividers and fold-down shelves.
- 4 Roof Racks
 A.R.E. offers two different racks to meet your specific hauling needs. Extra cross bar supports are available.
- Vapor Barrier Insulation Optional acrylic fabric liner provides protection from condensation.

STRUCTURE

- Baserails
 .080" thick T6 aluminum baserails with MIG welded corners provide a strong foundation.
- 2 Structural Tubing
 .050" thick T6 aluminum
 tubing framework with TIG
 welded joints provides
 strength and support with
 minimal weight.
- 3 Exterior Skin
 Heavy-duty .035" thick
 aluminum exterior skin
 provides a superior structure.
 - Door Frames
 A.R.E. builds all styles of
 doors with the same .050"
 thick wall tubing used in the
 body frame. All TIG welded
 joints and continuous hinges
 assure alignment and
 durability.

FINISH

Body Colors

A.R.E. offers our DCU in white.

YZ Ford white, or black standard. The color is a baked enamel finish applied to the aluminum skin at the mill. The color is not meant to provide a match to any OEM truck paint, but is intended to accent the truck's appearance without the cost of custom painting.

Custom DuPont® Paint Finishes

Optional two-stage ChromaPremier® paint is offered in any OEM or Fleet color code formula. Applied in our down draft booths and baked on for durability.

Trims

Edge trims are offered in black or white.

Gas Props

Our gas props are set to the optimal pressure to assist in lifting and closing each cap door.

COMPONENTS

2 Latches and Locks

All doors are equipped with Strattec* OEM automotive grade lock cylinders. The folding T-grip latch handle is durable and offers top security. The cam action deadbolt lock rods with the center point lock provide lifelong trouble-free operation. All latches and locks have 500 hours noncorrosion finish.

Windows

A.R.E. offers radius dark tinted tempered safety glass in all doors. Optional heavy aluminum mesh security screens deter unwanted entry.

$\textbf{A.R.E.} \ \textbf{offers the following standard exterior colors:} \\$

(Please refer to chart on back for other specific options)

White .035 YZ Ford White .035

Light Gray .035

Black .035

The Right Tool For Your Truck.

A.R.E.'s rugged welded frame construction offers years of durable service, no matter what the weather or job. Each unit has weather-sealed doors with gas props, heavy-duty hinges, and automotive-style locks to protect your valuables.

Available options make designing the right DCU even easier.

Choose from a wide selection of door and window configurations, colors, toolboxes, and overall cap heights.

Commercial Quality

A.R.E. offers commercial-quality, double-locking ladder racks for additional strength and security. DCU Weight – Approx. 220 lbs.





Extra Height

Half-rear door meets tailgate and locks securely with A.R.E.'s **folding T-handle door latch**. Exclusive STRATTEC® key cylinder meets tough automotive O.E.M. standards. DCU Weight – Approx. 140 lbs.

Maximize Storage Space

Ladders can be stored securely above the rest of your cargo with the new Jet Rack™ interior mount storage system. You can easily remove or replace your ladder in seconds, without removing or disturbing the rest of your cargo.



DCU Weight - Approx. 190 lbs.

DCU Options List	
Dec options List	.035 Thickness
Metal Skin Colors	White, YZ (Ford) White, Light Gray, Black
DuPont® B/C Paint	0
Black or White Trim	X
Height	23", 26", 29", 36"
Wedge Height	23"-29", 26"-32", 30"-36"
Slanted Sides / Slanted Front	X
Radius Front / 90° Side Walls on 29" and 36" units only	Requires Mesas on Sides
Acrylic Liner / Vapor Barrier	0
Metal Inner Skin	0
Double Full Doors	0
Single Full Door	0
Full Hatchback Lift Door	0
Dark Tint Radius Windows	0
Windoor Access Door	0
Sliding Front Window	0
Solid Front Window	0
Security Screens	0
Full Length Side Door	X
Double Side Door	0
Tool Bins	0
Dividers in Tool Bins	0
Fold-Down Shelves	0
Brake Light	X
12 Volt Interior Lights	0
Auto Light Switch on Doors	0
Aluminum Ladder Rack	0
Commercial Locking Ladder Rack	0
Heavy-Duty Rack	0
BedSlide™ Cargo Access System	0
	${\rm X-Standard} {\rm O-Optional}$



When it comes to designing, producing and delivering commercial grade work caps for pickups, A.R.E. is top shelf! The A.R.E. DCU offers more strength, durability and work life than any other truck cap built today. And the A.R.E. DCU does the job without excessive weight that reduces your payload and fuel economy.

When you purchase a DCU for your truck, you have over 600 North American A.R.E. dealerships ready to serve you. Major leasing companies rely on A.R.E. to provide caps and service to thousands of vehicles they own nationwide. You deserve the same peace of mind that they enjoy. See your local authorized A.R.E. dealer today to order the DCU that meets your needs.

Limited Warranty

A.R.E. warrants to the original purchaser of DCU truck caps that they are free from defects in structure, materials and workmanship for a period of three years from the date of purchase from an authorized A.R.E. dealership. See the dealership for a copy of the full warranty statement.

Your Authorized A.R.E. Dealer:



For additional information or comments, contact us at: A.R.E. P.O. Box 1100, Massillon, Ohio 44648 1-330-830-7810 · FAX 1-330-830-7848 Email: topline@4are.com

For your nearest dealer call 1-800-649-4ARE



