





































































Form #690 02/20



WARNING: Cancer and Reproductive Harm – www.P65Warnings.ca.gov.

Products in this brochure are subject to California Prop 65.



























TABLE OF CONTENTS

COMMERCIAL CAPS	
A.R.E. DCU	3–
A.R.E. DCU MAX	3–8
A.R.E. DCU DIAMOND EDITION	3–
A.R.E. HD	
A.R.E. TOOLMASTER	.12–1
TRUCK BED COVERS	
A.R.E. DOUBLECOVER & FUSION	1
A.R.E. 3DL & LSII	1
BAK MX4, REVOLVER X4, X2 & BAKBOX 2	1 '
TRUXEDO LO PRO & TRUXPORT	1
EXTANG XCEED & SOLID FOLD 2.0	1
RETRAX ONE MX & POWERTRAX PRO MX	2
ROLL-N-LOCK M-SERIES.	
UNDERCOVER SE	
TRUCK HERO ELEVATE RACK SYSTEM	2
ACCESSORIES	
BEDRUG BEDTRED ULTRA & BEDRUG XLT MAT	2
BEDRUG VANRUG & VANTRED	2
HUSKY LINERS WEATHERBEATER	2
HUSKY LINERS MUD GUARDS	
HUSKY LINERS X-ACT FLOOR LINERS	
HUSKY LINERS MUDDOG MUD FLAPS	
AMP POWER STEPS	
SUPERLIFT FENDER FLARES	
RUGGED LINER WHEEL WELLS	
BUSHWACKER RIVET STYLE & SMOOTH FINISH	
N-FAB GROWLER FLEET STEPS & PODIUM STEPS	
CARGOGLIDE	
TRUCKVAULT	
KIVAL LIGHTING BY A.K.E	ح ا



WHY ALUMINUM?

- 1. FULLY CUSTOMIZABLE
- 2. STRENGTH AND DURABILITY
- 3. BUILT FOR THE TOUGHEST JOBS

WHY FIBERGLASS?

- 1. CUSTOM MOLDED
- 2. SLEEK AND STYLISH DESIGN
- 3. COLOR MATCHED TO TRUCK





The Right Tool for Your Truck

A.R.E.'s rugged welded frame construction offers years of durable service, no matter what the weather or job. Each unit has weather-sealed doors with gas props, heavy-duty hinges, and automotive-style locks to protect your valuables. www.4are.com/fleet/build

Build Your Perfect Commercial Aluminum Cap Follow these 12 steps and check options clearly. Consult your local A.R.E. dealer for more details or with questions regarding any of the options shown here.

Choose Your Model

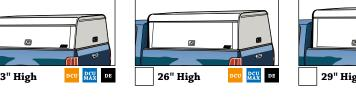


DCU (.035")

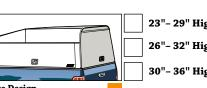
- Strength and durability for everyday use
- Heavy-duty .035" aluminum skin
- Standard 1/2 rear door
- Standard full length side door
- Available in wedge style
- Galvanized steel toolboxes with baked white coating

Choose a Cap Height

A. Select the appropriate height for your needs. Consider headroom, accessibility and the amount of overall space you need.









DCU MAX (.063")

- Increased strength and durability for the toughest work environments
- Heavy-duty .063" aluminum skin
- Stainless steel strap hinges on double or single
- Galvanized steel toolboxes with baked white coating


Choose a Color and Interior Options

A. Choose from one of our standard colors or have your cap painted to match the truck manufacturer's paint code.




B. Choose from our interior upgrade options based on your needs for added security, strength or insulation.









work environments with added style Standard No Interior Skin • Heavy-duty .063" diamond plate aluminum skin

• Stainless steel strap hinges on double or single

DE Diamond Edition DCU (.063" Diamond Plate) • Increased strength and durability for the toughest

• Diamond plate toolboxes



C. Choose a roof vent for increased air circulation



Roof, Front and Back Roof Only

Choose a Rear Door

A. Choose the rear door and window option that provides optimal accessibility on a daily basis.







Double Full with Stainless Steel Strap Hinges



Single Full



Single Full with Window and Stainless Steel Strap Hinges With Security Screens





With Security Screens

Double Full with Windows With Security Screens



Single Full with Stainless Steel Strap Hinges



Hatchback Lift









Single Full with Window With Security Screens





DCU DCU DE

Add Interior Skin The rear door interior skin matches the exterior aluminum of the cap model.

Choose a Front Window Option

A. Choose the front window option based on your security, access and visibility needs.







No Window

A. Utilize your truck's key fob to lock/unlock the cap.







Keyless Entry

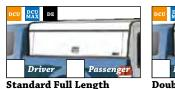






Choose a Side Option

A. Choose the side option that fits your needs for access and visibility. If no selection, sides will be solid.







Radius Slider



Full Length with Window With Security Screens



Two Windows Only



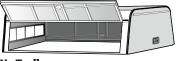
Interior skin





Choose Toolbox and Shelving Options

Toolboxes and Shelving Options apply to all Commercial Aluminum Models **A.** Choose an easy access opening, standard toolbox, or one of the special bin storage packages from Ranger Design. DCU® and the DCU Max™ have steel interiors, the Diamond Edition has diamond plate. Note: Fabric liner is not available on toolbox interior.

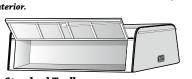








Contractor (Z10-S6 or Z10-S8) Driver Passenger

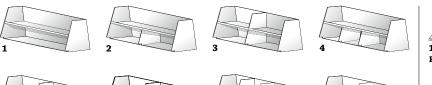


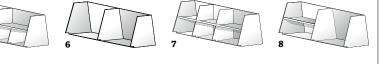
Standard Toolbox Driver

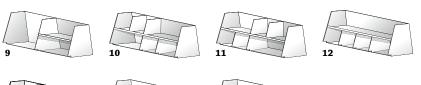


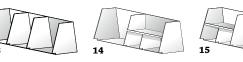
Plumber (Z15-S6 or Z15-S8) Driver



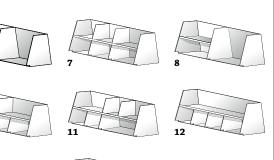


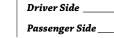






Toolbox Shelving Options: Driver Side _____ Passenger Side_







Fold-Down Half Shelf Rear




Fold-Down Full Shelf

Fold-Down **Shelving Options**

Passenger Side _____









Six Slim Strobes

& Front Beacon

Six Slim Strobes

& Rear Beacon

Six Slim Strobes

& Two Beacons

11 Increase Visibility and Safety with our Back-Up Camera Option



Add back-up camera option

DCU DCU DE

12 Choose Rear Door Security Option

A. By safely securing your vehicle with Slick Locks puck locks in combination with their patented Spinner 360^{TM} and Weather Shield, you will be fully equipped with the most preferred vehicle locking system on the market today!



Slick Locks

NOTE: For double full rear doors only

CU DCU DE

Commercial Aluminum Cap Warranty



A.R.E. warrants to the original purchaser of Commercial Aluminum truck caps that they are free from defects in structure, materials and workmanship for a period of three years from the date of purchase from an authorized A.R.E. dealership. See the dealership for a copy of the full

200+ Possible Cap Options!



With 200 or more variations to choose from, you can create the perfect cap to fit your work needs. Our rugged, fully welded frame construction offers years of durable service, no matter what the weather or job. There's a reason that the A.R.E. DCU Series® is the only truck cap that received a 10 out of 10 rating by Handyman Magazine readers.

Commercial Aluminum Options List √ = Standard Features • = Optional Features	DCU (.035" Thick)	DCU MAX (.063" Thick)	DIAMOND EDITION (.063" Thick)
Standard Metal Skin Colors	White, Light Gray or Black	White	N/A
Painted To Match	•	•	N/A
Black or White Trim	✓	✓	✓
Height	23", 26", 29", 36"	23", 26", 29"	23", 26", 29"
Wedge Height	23"-29", 26"-32", 30"-36"	N/A	N/A
Slanted Sides/Slanted Front	✓	✓	✓
Radius Front/90° Side Walls on 29" and 36" units only	•	N/A	N/A
Acrylic Fabric Liner/Vapor Barrier	•	•	•
Metal Inner Skin	•	•	•
Double Full Doors	•	•	•
Single Full Door	•	•	•
Full Hatchback Lift Door	•	N/A	N/A
Radius Slider Windows	•	N/A	N/A
Solid Glass Windoor	•	N/A	N/A
Sliding Front Window	•	•	•
Solid Front Window	•	•	•
Roof Vent	•	•	•
Slick Lock	•	•	•
Security Screens	•	•	•
Full Length Side Door	✓	✓	✓
Double Side Door	•	•	•
Tool Bins	•	•	•
Dividers in Tool Bins	•	•	•
Fold-Down Shelves	•	0	•
Brake Light	✓	✓	✓
12 Volt LED Interior Lights	•	•	•
Auto Light Switch on Doors	•	•	•
Aluminum Ladder Rack	•	•	•
Prime Design Ladder Rack	•	•	•
KargoMaster Ladder Rack	•	•	•
AluRack® with Easy Loading Roller	•	•	•
CargoGlide® Cargo Access System	•	•	•
TruckVault® Sliding Drawers	•	•	•
Keyless Entry	•	•	•
Back-Up Camera	•	•	•

One person can easily load the ladders without damaging the vehicle.

Driver

Passenger

Slim Strobe Light Now available in these colors:

white/amber, blue, green, red, amber.

Six Slim Strobes



Contractor-Grade Durability

There has never been a stronger and more durable fiberglass truck cap than the A.R.E. $\mathrm{HD}^{^{\mathrm{TM}}}$. Available for our CX and MX cap profiles, the $\mathrm{HD}^{^{\mathrm{TM}}}$ features an internal skeleton which triples the weight capacity of the roof rack and side toolboxes. If you test the limits of your truck, and need your cap to be up for the challenge, the A.R.E. HD^{TM} truck cap is the only choice!

BUILD ONLINE www.4are.com/fleet/build



Build the Cap

That is Perfect for Your Needs



Consult your local A.R.E. dealer for more details or with questions regarding any of the options shown here.

Choose a Cap Profile

A. Choose the appropriate cap profile for your needs.





MX Series

Dark Gray Headliner



Choose an Interior Finish

Choose a Rear Door


Fiberglass Finish

Choose a Front Window Option

Aluminum Framed Picture Window Aluminum Framed Sliding Window

A. Choose the front window option based on your access and visibility needs.









A. Choose the rear door and window option that provides the optimal accessibility on a daily basis.







Full Fiberglass Walk-In Door (Consult ARE dealer

for availability)

Double T Door

Aluminum Paneled Door with Folding T

Add Back-Up Camera Option

Choose a Side Window Option

A. Choose the side option that fits your needs for access and visibility



Aluminum Framed Half Slider





Aluminum Paneled Windoor

Driver Passenger



with Folding T

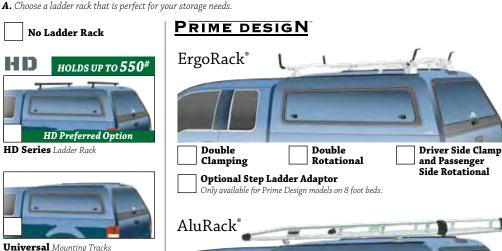




Outdoorsman Vented Windoor











AluRack[®] Optional Add-On: Easy-Loading Roller System

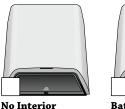
98" AluRack®

of ladders, reducing stress and injuries. One person can easily load the ladders Passenger without damaging the vehicle.

120" AluRack®

Choose a Rival LED Lighting Option

A. Choose your preference of our interior lighting options, including our encased LED rope lights.



Lighting



With Prop Switch

12-Volt LED Dome

Light, Passenger

Side Rope Light

With Prop Switch



12-Volt LED **Dome Light** With Prop Switch

12-Volt LED Dome **Light & Center Rope Light**



12-Volt LED Dome Light & Dual Rope

Lights With Prop Switch

turns your lights on/off, when you open/close

HD Warranty

12-Volt LED Dome

Light, Driver Side

With Prop Switch

Rope Light

A.R.E. warrants to you, the original retail purchaser of an A.R.E. HD Series™, that the body will be structurally free from defects in material and workmanship for as long as you own your cap and the original vehicle. The body includes the fiberglass shell and mounting rails only. A.R.E. warrants to you, the original purchaser, for as long as you own your cap that the exterior paint will not abnormally fade or peel due to material or workmanship defect faster than the original pickup it was installed on by an authorized A.R.E. retail dealer.

The internal skeleton frame will be warranted for three (3) years from your retail date of purchase against failure due to defects in material and workmanship.

All other hardware will be covered under standard A.R.E. fiberglass truck cap warranties.

The A.R.E. HD Series™ has been designed to carry 550 lbs evenly distributed on the HD Series™ roof rack and 200 lbs evenly distributed in each toolbox.

CAUTION: The weight of this product and the weight of the cargo it was designed to carry may be more than your truck was designed to carry on the bed rails. Please consult your truck manufacturer.

WARNING: The use of this product may raise your vehicle's center of gravity, especially when loaded. Higher center of gravity is known to increase the chance of vehicle rollover.

Trust the Leader

When you purchase our cap for your truck, you have over 600 North American A.R.E. dealerships ready to serve you. Major leasing companies rely on A.R.E. to provide caps and service to thousands of vehicles they own nationwide. You deserve the same peace of mind that they enjoy. See your local authorized A.R.E. dealer today to order the work cap



Contractor-Grade Durability

For years, A.R.E. has manufactured high-quality fiberglass caps and tonneau covers as well as rugged aluminum units for commercial use. With our Contractor packages, you can have the appearance and style benefits of our fiberglass caps with the security and functionality of our commercial units.





Driver

ToolMaster

Build the Cap

Follow these 8 steps and check options clearly. X

That is Perfect for Your Needs Consult your local A.R.E. dealer for more details or with questions regarding any of the options shown here.

Choose a Cap Profile

A. Choose the appropriate cap profile for your needs.







Choose an Interior Finish

A. Choose your preference of our two interior options.






Dark Gray Headliner

Choose a Front Window Option

A. Choose the front window option based on your access and visibility needs.







Aluminum Framed Sliding



Aluminum Framed Tilt-Down Sliding

Choose a Rear Door

A. Choose the rear door and window option that provides the optimal accessibility on a daily basis.







Double T Door



Aluminum Framed Double T Door



Aluminum Paneled Door with Folding T



Single T Door



Full Fiberglass Walk-In Door (CX and MX only;

consult your local ARE dealer for availability)

Add Back-Up Camera Option

Choose a Side Window Option

A. Choose the side option that fits your needs for access and visibility.














Aluminum Paneled Windoor with Folding T



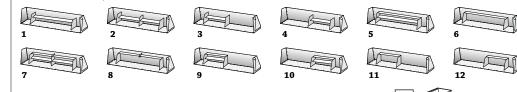




Choose Toolbox and Shelving Options

A. Choose to have either toolbox storage or an easy access opening on either side. Note: Toolbox options available with windoor options only. No Toolbox Standard Toolbox

B. Choose the insert option shown below or choose to have no shelves at all.





Choose a Ladder Rack Option

A. Choose a ladder rack that is perfect for your storage needs.



Universal Mounting Tracks




Yakima* CoreBar Roof Rack (Steel)





KargoMaster Ladder Rack

ARGO ASTER



Clamping






80" AluRack®



AluRack[®] Optional Add-On:





and Passenger

Side Rotational

Allows ergonomic loading and unloading of ladders, reducing stress and injuries. One person can easily load the ladders without damaging the vehicle.

Choose a Rival LED Lighting Option

A. Choose your preference of our interior lighting options, including our encased LED rope lights.



Lighting

4113

12-Volt LED Dome

Light, Driver Side

With Prop Switch

Rope Light



With Prop Switch

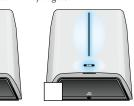
4113

12-Volt LED Dome

Light, Passenger Side Rope Light

With Prop Switch





12-Volt LED Dome **Light & Center Rope Light**





12-Volt LED Dome Light & Dual Rope Lights

With Prop Switch

when you open/close

ToolMaster™ Warranty

A.R.E. warrants to the original purchaser of ToolMaster™ truck caps that they are free from defects in structure, materials and workmanship for lifetime from the date of purchase from an authorized A.R.E. dealership. See the dealership for a copy of the full warranty statement.

Trust the Leader

When you purchase our cap for your truck, you have over 600 North American A.R.E. dealerships ready to serve you. Major leasing companies rely on A.R.E. to provide caps and service to thousands of vehicles they own nationwide. You deserve the same peace of mind that they enjoy. See your local authorized A.R.E. dealer today to order the work cap that meets your needs.



ARE A

DoubleCoverTM

LIFTING & RETRACTING TRUCK BED COVER

DoubleCover™ is the industry's first and only truck bed cover that lifts up and retracts for quick and easy bed access.

Standard Features

- Aluminum construction with powder coat finish
- Retracts into front canister
- Lifts up with lift assist system
- Center handle with lock
- 550 lb. load rating evenly distributed



Fusion

PAINT-TO-MATCH TRUCK BED COVER

Our newest cover, Fusion™, provides you with a paint-tomatch finish in a tri-fold cover. Fold the panels open for quick and easy full bed access or keep them closed for added security and styling

Standard Features

- Tri-fold cover
- Paint-to-match panels
- Carpeted under panels
- Low-profile design
- Universal tailgate operation



#1 Fiberglass Tonneau

The LSII Series[™] offers truck specific styling, premium components and a unique lift assist system for user friendly opening and closing. With a sleek, clean appearance, a proven lock/latch system, a dry and out-of-sight storage area for tools and equipment and better rear visibility when backing up, this industry-leading tonneau cover is a best seller, and for good reason.

The LSII Series™ gives technicians and supervisors who live in gated communities with vehicle restrictions the ability to take their work trucks home.







3DL

Unparalleled Access

A.R.E.'s Commercial Division is expanding its product line with the new $3DL^{m}$. Available for many of today's trucks. This new tonneau cover exemplifies another innovative design from A.R.E. that makes loading and unloading easier for service workers. The 3DL™ turns the bed of the truck into an organized and readily accessible tool container that keeps dust and other elements out.

Standard Features

- Two doors on each side
- The entire cover opens effortlessly from the rear of the truck using
- a hinge system at the front of the cover
- Roller rods for side doors allow for one-hand operation to provide easy access and improved seal
- Paint-to-match
- Design offers the driver excellent rear visibility from the cab of the truck
- Designed to keep products secure and out of sight
- Patented palm handle (black)



BAKFlip MX4America's #1 Hard-Folding Cover

The BAKFlip MX4, has new features, including matte-finished cab corner caps, rail-end caps, clamps, and elevator bolts for a more streamlined look and feel.

Other MX4 features include an enhanced functionality with pre-molded, die-cut, shock-absorbent bumpers and secure prop rod clips.

Standard Features

- Premium matte finish
- Rated up to 400 lbs. of evenly distributed weight
- •5-year warranty
- Dual-action tailgate seal





Revolver X4

- Matte finish, heavy-duty vinyl
- Unrivaled security
- Matte finish seals & side rails for a finished OEM look



Revolver X2

- No Velcro® or stitching
- 100% bed access
- Access to stake pocket holes for other accessories



BAKBox 2

- Fold away utility toolbox
- Works with all BAKFlips and Revolvers
- Includes sliding tray for small items
- Sturdy no-drill clamp-on installation

TruXport

TruXport is an attractive roll-up truck bed cover that includes top quality features and benefits with a price that won't break the bank. It's easy to install, and operation is simple. Once installed, the pre-set tension control will help maintain the TruXport's great looks all year round.

- Hassle-free installation
- Pre-set tension controls
- Dual latches make it easy to use











Lo Pro

A sleek, low-profile design is the signature of the Lo Pro. Heavy-duty construction and the patented automatic tension control keep the cover looking great in any weather condition. The Lo Pro mounts inside the rails of the truck bed, providing full access to stake pocket holes for use with additional accessories.

- Industrial-strength, tear-resistant tarp
- Automatic tension control
- Lifetime Warranty

BEST-SELLINGROLLING COVER





XceedSeamless and Secure

Introducing Extang's Xceed – a seamless and secure hard folding truck bed cover designed and engineered to greater expectations. This flush mounted, hard-folding cover offers full bed access when open, and adds a seamless and polished look to your truck when closed. Xceed was precisely Extang Engineered to provide excellent coverage while ensuring maximum security and ultimate style.

Standard Features

- Industry's first rotary release latching system adds an unmatched level of security
- Extang Engineered aluminum panels fold up to the cab for 100% complete bed access
- Superior water management with exclusive enduracoat protective covering

Solid Fold 2.0

Extang's latest generation of hard tri-fold covers include design elements that you simply will not find anywhere else. The Solid Fold 2.0 now includes exclusive, patented Jaw-Grip and EZ-Lock clamps, EnduraShield panels, revolutionary snap-on perimeter seals, and integrated corner and hinge seals.

- The 2.0 features a tough and durable, dent resistant matte finish
- Most weather resistant hard folding cover on the market
- Compatible with most toolboxes and BackRack applications





RetraxONE MX

The RetraxONE MX offers a rigid polycarbonate construction provides superior impact resistance and ultimate UV protection allowing the cover to perform in temperatures from -50 to +200°F. The ONE MX combines durable construction with an incredibly resilient matte finish. The RetraxONE MX is key lockable any position.

Standard Features

- Good looking, low profile design
- Sealed ball-bearing roller system
- Great for 5th wheel towing







M-Series

Roll-N-Lock M-Series is the most advanced retractable truck bed cover made, has redefined the rules for truck bed security. From its retractable function, which permits opening or closing in seconds, to its rigid, vinyl-overaluminum laminated construction, this hybrid cover offers everything other covers do not. There are no snaps to manipulate, there is no roll or bundle to lash down or stow, no cross bars to negotiate, no fabric shrinkage to struggle with and, best of all, no worries about the security of cargo. The Roll-N-Lock retractable bed covers by far the most sophisticated and versatile truck bed cover made.












UnderCover SE

The UnderCover SE is made of UVprotected, scratch resistant ABS composite material. Its stylish lines and rear spoiler are a perfect match for today's modern truck.

- Strong X-Effect structure
- Easy to remove Only 58 lbs.
- Single locking point
- Also available in Ready-to-Paint









Elevate

The Elevate Rack System by Truck Hero creates more storage options and overall cargo space for your pickup truck, and allows for full functionality of your cover – be it a roll-up or folding style.

This one of a kind rack system is compromised of very few parts. Simply choose from one of two rack options: the ELEVATE FIXED RACK sits at 28" above the truck bed and is a solid solution to cargo carrying needs. For more versatility, ELEVATE TELESCOPING RACK adjusts from 18" to 28" in height. To install your rack, choose the ELEVATE TS RAILS that matches the length of the truck bed.





BackRack™

The original BACKRACK™ maintains your truck's stylish good looks while providing strength and functionality.

- Function & style for today's trucks
- Park in your garage or underground
- Carry ladders & long loads
- Mount lights or accessories
- Tonneau cover compatible
- No drill on most models
- Secure cargo quick and easy



BACKRACK TO FUNCTION AND STYLE FOR TODAY'S TRUCKS

Safety Rack

Are cab protection and employee safety your primary concerns? Safety Rack from BACKRACK $^{\text{\tiny{IM}}}$ is the solution you need.

- Full Welded Wire Screen
- Ultimate Window Protection
- Carry Ladders & Long Loads
- Mount Lights or Accessories
- Tonneau Cover Compatible
- No drill on most models
- Fleet friendly & quick install



TRUCK BED COVERS



BEDRUG

BedTred Ultra

The BedTred Ultra is a rugged flat work surface that is tough enough to withstand dents and dings while protecting your most fragile cargo from sliding around your truck bed. The BedTred Ultra is a 4-piece zipped liner offering unmatched impact protection.

- Custom molded to fit your truck
- Foldable tailgate gap hinge
- Anti-skid work surface



BedRug XLT Mat

The XLT Mat is ultra-tough, made of 100% polypropylene that is slip and skid resistant, giving you a flat working surface. The XLT Mat is designed for trucks that have an existing spray-in liner or no bed liner.

- 3/4" thick padded floor gives you impact protection
- Integrated tailgate gap guard hinge keeps debris out
- Waterproof, chemical, & stain resistant

BedTred Impact Mat

The Impact Mat is made to fit your specific make and model, filling in the ribs and contours of the truck bed to provide a smooth, void free loading surface. The anti-skid TPO surface and padded floor gives you impact protection & is easy on the knees.

ACCESSORIES

VanRug & VanTred

• Foam backing for cushioning of your cargo

• Designed to withstand gas and other chemicals

• Slip and skid resistant fiber

• Insulates against noise and heat



WeatherBeater™

The rugged & sporty WeatherBeater™ Floor Liners perfectly conform to the contours of your ride and offer un-beatable carpet protection for whatever nature hurls at you.

- Precisely measured for a perfect fit
- Patented FormFit Edge™



Mud Guards

Custom molded Mud Guards are made from durable, impact resistant all-weather thermoplastic that's as tough as nails.

- Built with maximum width for maximum coverage



X-ACT Contour®

The Husky Liners® X-act Contour® perfectly matches the contours of your truck or SUV and brings together indestructible strength with a soft. comfortable cushion.

- Precisely measured for a perfect fit
- Patented FormFit Edge[™]
- StayPut Cleats[™] keep liner from shifting around underfoot

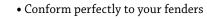


MudDog™ Mud Flaps

The Husky Liners® MudDog™ Mud Flaps feature a universal design that will fit almost any truck and they're easy to install.

- Impact resistant
- Stainless steel accent or matte black finish





- No drilling required







Powersteps

GETTING INTO YOUR TRUCK SHOULDN'T FEEL LIKE CLIMBING MOUNT EVEREST.

That's why AMP Research invented POWERSTEP™, the automatic, electric-powered running board that instantly extends when you open your door, and then hides itself safely out of sight when the doors close for improved ground clearance, aerodynamics and appearance. Its handsome design, all-weather performance and legendary reliability set the industry standard. Ditto its industry-leading 5-year/60,000-mile warranty.







Wheel Well Liners

Rugged Liner's Rear Wheel Well Inner Liners improve and finish the overall look and protect the inner workings of your vehicle from harmful elements.

- Protects against damage from rocks, dirt, salt, road debris and weather elements
- Enhances your truck's appearance by providing a more finished look
- Lifetime warranty







Wheel Well Liner

Pocket/Rivet Style Smooth Finish Fender Flares

Pocket Style Fender Flares are a Bushwacker original and an offroad icon. They give you the hard-core look of bolt-on flares, with no body-side sheet metal drilling required. Pocket Style Fender Flares are custom-designed for your vehicle to complement oversized tires and high-clearance lift kits. You can mount them right out of the box with their tough, OEM-style matte black finish they're UV protected so they won't chalk. You can also paint them to match or accent the body color for a factory-custom look. Pocket Style Fender Flares are made in the USA from our thick, warp-resistant Dura-Flex 2000 material and tailor-made for added durability and flexibility on the trail. When you need maximum tire coverage with minimum time and effort, it's in the pocket. Pocket Style Fender Flares from Bushwacker.



RUGGED LINER







Growler

The Growler running board provides a clean yet aggressive look for your vehicle. The tread design allows for ultimate traction in any condition. All aluminum construction offers long lasting durability and strength for all of your vehicle needs. Bolt-on brackets make installation quick and easy. This is a convenient option for work truck and fleet solutions.

- 7' Wide Aluminum board & end caps for long lasting durability
- Available in cab length configuration



Podium Steps

Hoop step design featuring an all-new expanded and enclosed sure-grip step plate. With a 3" Main tube diameter, this application fits high & tight to the vehicle body for a clean modern style. Fully welded 1-piece construction for strength, long lasting durability & ease of installation! Created from Stainless Steel construction, now available in either a high polish finish, or textured black powder coat.



Cargo Management Solutions



75% of the cargo tray length slides out on short bed trucks and 70% on long beds. Sturdy steel frame construction. Real plywood deck with a laminated surface for strength and durability. 6 bearings total, 2 full complement permanently sealed ball bearings, 2 side thrust and 2 powerful needle bearings provide dependable lasting support for the cargo you haul in your CargoGlide.

Industrial 4" high extruded 6061-T6 thick anodized aluminum side rails with a slot style infinitely adjustable tie down track around all 3 sides, and includes 4 adjustable marine-grade tie down eyebolts to make securing cargo easy and versatile.



75% of the cargo tray length slides out on short bed trucks and 70% on long bed trucks. Sturdy steel frame construction. Real plywood deck with a laminated surface for strength and durability. 8 bearings total, 6 full compliment permanently sealed ball bearings and 2 side thrust bearings provide dependable lasting support for the cargo you haul in your CargoGlide.

Industrial 4" high extruded 6061-T6 thick anodized aluminum side rails with a slot style infinitely adjustable tie down track around all 3 sides, and includes 4 adjustable marine-grade tie down eyebolts to make securing cargo easy and versatile.



LCARGOGLIDE



100% of the cargo tray length slides out for total access to your cargo. Real plywood deck with a laminated surface for strength and durability. 36 bearings total, 4 full compliment double row, 16 single row permanently full complement sealed ball bearings and 2 cam follower sealed needle bearings provide dependable lasting support for the cargo you haul in your Cargo Glide. This slide also has 14 more sealed side thrust bearings that make it slide easier when used on uneven ground.

Powder coated industrial 4" high extruded 6061-T6 aluminum side rails with a slot style infinitely adjustable tie down track around all 3 sides, and includes 4 adjustable marine-grade tie down eyebolts to make securing cargo easy and versatile. 8" high side extensions on the first 4' of the slide at the cab end helps contain more cargo.



75% of the cargo tray length slides out on short bed trucks and 70% on long beds. Real plywood deck with a laminated surface for strength and durability. 10 bearings total, 4 full complement double row, 6 single row permanently sealed ball bearings provide dependable lasting support for the cargo you haul in your CargoGlide.

Industrial 4" high extruded 6061-T6 thick anodized aluminum side rails with a slot style infinitely adjustable tie down track around all 3 sides, and includes 4 adjustable marine-grade tie down eyebolts to make securing cargo easy and versatile. 8" high side extensions on the first 4' of the slide at the cab end, helps contain more cargo.



100% of the cargo tray length slides out for total access to vour cargo. Real plywood deck with a laminated surface for strength and durability. 22 bearings total, 4 full complement double row, 16 single row permanently sealed ball bearings and 2 cam follower sealed needle bearings provide dependable lasting support for the cargo you haul in your CargoGlide.

Powder coated industrial 4" high extruded 6061-T6 aluminum side rails with a slot style infinitely adjustable tie down track around all 3 sides, and includes 4 adjustable marine-grade tie down eyebolts to make securing cargo easy and versatile. 8" high side extensions on the first 4' of the slide at the cab end, helps contain more cargo.



TRUCKVAULT 2-Drawer Bed Storage System



- · Comes standard with two drawers, and folding t-handle lock
- No-drill turn buckle installation
- · 5/8" medium density overlay (MDO) top surface will support up to 2,000 lbs. on top of TruckVault®
- Exterior finish: dark gray polypropylene, matches A.R.E. cap or cover carpeted interior option
- · Interior finish: drop-in ¼" rubber mat
- · Limited lifetime warranty see your local retailer or www.truckvault.com for complete warranty information
- · Approximate width: 39–48" based on bed width
- · Approximate length: 46–94"+ based on bed length
- · Approximate height: 10.5–12.5" based on truck model
- · Standard drawer depth: 8"
- · Each drawer holds up to 250 lbs.

Standard Accessories



Folding T-handle lock



No-drill turn buckle installation



Drop-in rubber mat drawer interior





Van Applications Available







Rival Lighting by A.R.E

Rival by A.R.E. is a full LED lighting product line featuring factory-installed options on an A.R.E. product, as well as individually offered lighting to allow you to customize your fleet vehicles. To learn more information about Rival contact your Truck Hero fleet representative or visit www.4are.com/product/rival.



Cube & Flush Mount Lights



CUBE LUMENS: 1080



FLUSH MOUNT LUMENS: 1080 Spot or Flood

Safety Lighting



STROBE LUMENS: 300 AMBER LUMENS: **700 WHITE** Remote or switch controlled



BEACON LUMENS: **1700** Permanent or Magnetic Mount









Work Lights



ROUND LUMENS: **1400**



LED HYBRID LUMENS: 2500



Additional Accessories



Drawer dividers (front to back and side to side)

Top rubber mat





LED light (battery)



Tie down rails with

