





OUTFIT TO LAST

Weekend adventure? Covered. Camping trip with the family? Covered. Job site companion? Covered.

For over 50 years we have been covering truck beds with the most innovative, highest quality caps and covers built in the heartland of America: Northeast Ohio. We know you love your truck, which is why our passion is to manufacture the perfect companion for your truck, backed by the industry's best support and warranty. Take a look around, we believe you'll see exactly what you need to outfit your truck for life.



WHY BUY A.R.E.?



UNMATCHED SERVICE:

Industry leading support from over 750 dealers & partners throughout the US and Canada.



BUY WITH CONFIDENCE:

Limited lifetime warranty on all fiberglass caps and covers.



INNOVATION LEADERS:

Our focus is to live outside the industry norm — designing and developing the most advanced products.



ISO CERTIFIED:

We are the first and only ISO certified truck cap and cover manufacturer in the US.









TRUCK CAPS

CX REVO **CX EVOLVE Z/Z2 CX CLASSIC OVERLAND** MX TW TOOLMASTER HD

FORD







GM







RAM







TOYOTA







NISSAN



JEEP



CX REVO™

WELCOME TO THE NEXT GENERATION OF TRUCK CAPS

CX REVO: STANDARD FEATURES

- Paint-to-match
- Frameless tailgate formed rear door (PATENTED)
- Frameless all glass side windows
- Slam latch system
- 12V LED dome light with ActiveTilt™
- OneMotion[™] handle (optional keyless entry available)
- Dark gray headliner
- Limited lifetime warranty





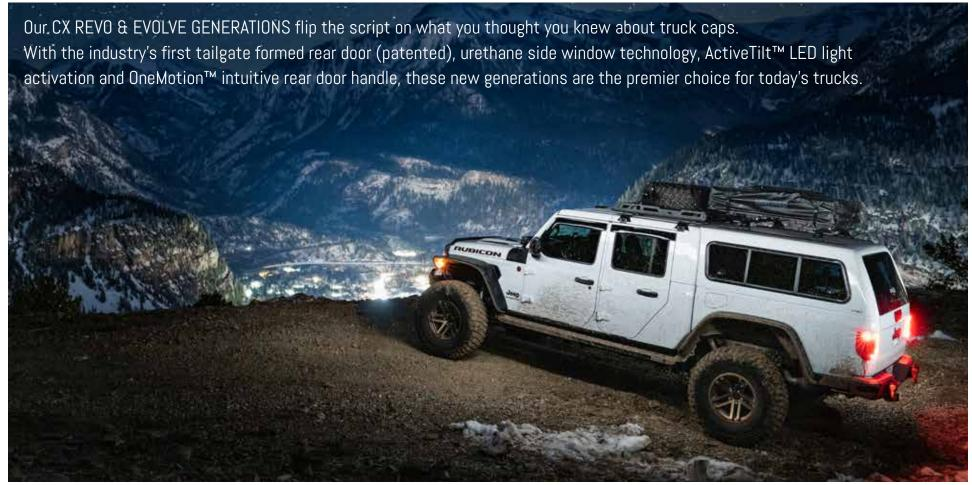
12V LED DOME LIGHT WITH ACTIVETILT™

OPTIONAL FRAMELESS SLIDING WINDOW

OPTIONAL RETRACTABLE SCREEN

OPTIONAL PET SCREEN

CX EVOLVE™



CX EVOLVE: STANDARD FEATURES

- Paint-to-match
- Frameless tailgate formed rear door (PATENTED)
- Aluminum framed half slider side window
- Slam latch system
- OneMotion[™] handle
- 12V LED dome light
- Dark gray headliner
- Limited lifetime warranty

CX EVOLVE: OPTIONS

- Outdoorsman vented windoor
- Aluminum paneled windoor
- Glass windoor
- Keyless entry
- Pet screen



ONE MOTION™ INTUITIVE HANDLE

ALUMINUM FRAMED HALF SLIDER WINDOW

TURN YOUR TRUCK INTO AN SUV

- Available for most new body style trucks. Consult your A.R.E. dealer for availability
- Paint-to-match
- Frameless door with contour strip
- Slam latch system

- OE style handle with automotive grade locks
- Frameless all glass side windows
- Optional keyless entry
- Limited lifetime warranty



OPTIONAL FRAMELESS POP OUT WINDOW





DARK GRAY HEADLINER



SCREEN VENT SIDE WINDOWS



FRAMELESS DOOR WITH CONTOUR STRIP



Z2 SHOWN ON GMC SIERRA

HIDDEN HINGE SYSTEM

CX CLASSIC™



FUNCTIONAL AND STYLISH

- Paint-to-match
- Aluminum framed single T door
- Aluminum framed half slider with corner fascia windows
- Multiple side window options
- Limited lifetime warranty







SINGLE T HANDLE







ALUMINUM FRAMED SINGLE T DOOR CONTINUOUS HINGE SYSTEM INTERIOR FIBERGLASS FINISH

THE VALUE LEADER

- Paint-to-match
- Aluminum framed single T door
- Aluminum framed half slider windows
- Multiple side window options
- Limited lifetime warranty



SHOWN WITH OPTIONAL YAKIMA COREBAR ROOF RACK



ALUMINUM FRAMED HALF SLIDER WINDOWS



ALUMINUM FRAMED SINGLE T HANDLE SINGLE T DOOR



INTERIOR FIBERGLASS FINISH



CONTINUOUS HINGE SYSTEM

OVERLAND[™]



IN A CLASS OF ITS OWN

- Paint-to-match
- Mid-rise styling offers additional headroom
- Aluminum framed single T door
- Aluminum framed half slider with corner fascia windows
- Multiple side window options
- Optional fiberglass walk-in door
- Limited lifetime warranty





OPTIONAL RIVAL™ LED LIGHT BAR (REPLACES FRONT VISTA GLASS)



OPTIONAL FIBERGLASS WALK-IN REAR DOOR



ALUMINUM FRAMED HALF SLIDER WITH CORNER FASCIA WINDOW



OPTIONAL SCREEN VENT WINDOW Not available on all truck makes/models



OPTIONAL FIBERGLASS WALK-IN DOOR

FRONT VISTA GLASS (NOT A SKYLIGHT)

AERODYNAMIC DESIGN

- Paint-to-match
- Wedge design
- Aluminum framed single T door
- Aluminum framed half slider windows
- Multiple side window options
- Limited lifetime warranty





AERODYNAMIC DESIGN HELPS IMPROVE FUEL ECONOMY.



SINGLE T HANDLE



ALUMINUM FRAMED HALF SLIDER WINDOW



OPTIONAL OUTDOORSMAN VENTED WINDOOR

TOOLMASTERTM

CONTRACTOR-GRADE DURABILITY

For years, A.R.E. has manufactured highquality fiberglass caps and tonneau covers as well as rugged aluminum units for commercial use. With our contractor packages, you can have the appearance and style benefits of our fiberglass caps with the security and functionality of our commercial units.





ToolMaster MX



POPULAR OPTIONS:

ToolMaster

- Aluminum paneled windoors
- Aluminum paneled rear door
- Side toolboxes
- AluRack ladder rack
- 12V LED dome light and dual rope lights





ALURACK® COMMERCIAL LADDER RACK

TOOLBOXES ARE ENGINEERED FOR MAXIMUM SPACE CAPACITY

TOOLBOXES ARE SECURELY FASTENED TO ROOF FRAMEWORK

BUILT TO DO MORE

- Paint-to-match
- Available for CX and MX cap profiles
- Aluminum framed single T door
- Patented internal skeleton
- Aluminum framed half slider with corner fascia windows
- Multiple side window options
- Limited lifetime warranty





OPTIONAL ALUMINUM PANELED WINDOORS WITH FOLDING T-HANDLES



OPTIONAL ALUMINUM PANELED REAR DOOR WITH FOLDING T-HANDLES



PATENTED STANDARD INTERNAL ALUMINUM SKELETON IS COMPLETELY UNIQUE TO THE CAP INDUSTRY.



OPTIONAL DIAMOND PLATE TOOLBOXES (DEPTH 12"-16") DEPENDING ON TRUCK MODEL (200 LB. CAPACITY PER BOX)



OPTIONAL HD SERIES ROOF RACK (ONLY RACK WITH 550LB WEIGHT RATING)

FOR MORE INFORMATION, REFER TO MODEL SPECIFIC SPECIFICATIONS.

(PAGE 30)





TRUCK BED COVERS

FORD







GM







RAM







TOYOTA







NISSAN







AWARD WINNING DESIGN

Paint-to-match

• Designed to mirror your trucks hood

• Slam latch system


• Painted patented palm handle

• Lift assist arms

• Weighs 90-120lbs

• Limited lifetime warranty





Rival™ LED Dome Light (battery)	
Rival™ LED Encased Rope Light	-
Keyless Entry	=
Painted Patented Palm Handle	✓
Slam Latch System	✓
12-Volt Power Strip	-
Interior Clothes Rod	-
Dark Gray Headliner	✓
OTR Option	-
Overland Option	-
Diamond Plate Toolboxes	-











PAINTED PATENTED PALM HANDLE EXTRA WIDTH AT FRONT CORNERS

FRONT FITS DOWN AND OVER TRUCK BED

CONTINUOUS FRONT HINGE

DARK GRAY HEADLINER

3DL™

UNPARALLELED ACCESS

- Paint-to-match
- Cover opens from the rear of the truck by the front hinge
- One door on each side
- Slam latch system
- Black patented palm handle

- Lift assist arms
- Weighs 110-130lbs
- Approx. four inches of additional storage above bed rail
- Limited lifetime warranty





OPTIONAL DIAMOND PLATE TOOLBOX



OPTIONAL RIVAL LED ENCASED ROPE LIGHT



ENTIRE COVER OPENS



CONVENIENT SIDE ACCESS TO YOUR TRUCK BED

/ = STANDARD FEATURES	= OPTIONAL F	EATURES
-----------------------	--------------	---------

Rival™ LED Encased Rope Light	
Remote Keyless Entry	=
Black Patented Palm Handle	✓
OTR Option	=
Overland Option	
Diamond Plate Toolboxes	





ACCESSORIES



LED LIGHTING







- Cube and flush mount
- Light bars (10", 30", 40" & 50")
- Safety/warning lighting

- Auxiliary lighting
- Cap and cover interior lighting



ASCEND | ROOF BASKET





- Sizes: 55" x 42", 55" x 47", 55" x 52"
- Aluminum with black textured powder coat
- Low profile mounting

- 360 degree light attachments
- Protective mesh screens for lights
- Option to mount directly to roof tracks or crossbars

CAP-PACK | STORAGE SYSTEM





The Cap-Pack Sport is an innovative storage system that utilizes the wasted space of your truck cap to organize and secure your valuable equipment. When closed, the lightweight aluminum storage drawer locks into a sturdy elevated frame that allows your truck bed to be free of clutter and available for large items.

28

TOPPERELIFT

CAP LIFT SYSTEM



- Raises 17.5 inches in under 30 seconds
- All electric 12 volt system
- Self-locking actuators
- 1 year warranty

- Optional Weekender Tent Package color options: Grey and Tan
- System is capable of lifting 900 lbs
- Simple DIY installation

TRUCKVAULT | STORAGE DRAWERS



- Comes standard with two drawers, and folding t-handle lock
- No-drill turn buckle installation
- 5/8" medium density overlay (MDO) top surface will support up to 2,000 lbs. on top of TruckVault®
- Exterior finish: dark gray polypropylene, matches A.R.E. cap or cover carpeted interior option
- Interior finish: drop-in ¼" rubber mat
- Limited lifetime warranty see your local retailer or www.truckvault.com
- L x W x H: 39-48" x 46-94" x 10.5-12.5" based on truck model
- Standard drawer depth: 8"
- Each drawer holds up to 250 lbs.

CERGIGLIDE SLIDING BED TRAY



- Full-length real plywood deck
- Non-skid surface helps keep contents in place
- Easy access to all items in your truck's bed
- Limited five year warranty
- Steel frame
- Powder coated finish

BEDRUG® | BEDLINER



- Available in full drop-in liner or BedRug Mat (floor only)
- Bleach, oil, and battery acid washes off
- Knee-friendly 3/4" cushioned floor
- Anti-skid surface prevents cargo from shifting
- Easily cleaned with just water
- Limited lifetime warranty

FEATURES & ADDITIONAL OPTIONS

FEATURES AND OPTIONS

IMAGES	✓ = STANDARD ■ = OPTIONAL	Z	72	CX REVO	CX EVOLVE	CX CLASSIC	٧	OVERLAND	MX	TW	TOOL Master	CX	MX HD
Page 31	Paint-to-Match	1	/	\(\(\(\text{L}\)\\\\\\\\\\\\\\\\\\\\\\\\\\\\\\\\\\\	/	1	1	1	1	1	MAGIEN.	√	1
- A	OTR Option				·			v					
-	SIDE WINDOWS												
	Aluminum Framed Half Slider						1	/		1	1		
В	Aluminum Framed Half Slider w/ Corner Fascias				/	/			/			/	/
Ü	Pet Screen										-		
	Glass Windoor		_	_									
D	Aluminum Paneled Windoor							-					
43	Outdoorsman Vented Windoor												
43	Aluminum Paneled Windoor w/ Folding T							-					
	Screen Vent (Not available for all truck makes/models)				_			_		_	_		
-	Frameless All Glass Window		/	/					_				
	Frameless Sliding Window												
	Frameless Pop Out Window	/											
	FRONT WINDOW		_										
	Aluminum Framed Picture Window	1			1	/	1	/	✓	1	1	/	1
	Aluminum Framed Sliding Window												
	Aluminum Framed Tilt-Down Picture Window							-				_	
1	Aluminum Framed Tilt-Down Sliding Window												
-	Frameless All Glass Window							_	_	_	_		
	Frameless Sliding Window		_	_									
	REAR DOOR												
	Aluminum Framed Single T Door					/	1	/	✓	1	1	/	1
	Aluminum Framed Double T Door												
	Aluminum Paneled Single T Door							-		-	-		
	Aluminum Paneled Double T Door							-		-	-		
	Aluminum Paneled Door w/ Folding T							-					
	Frameless Door w/ Contour Strip	1	1					_			_		_
	Frameless Tailgate Formed Door			/	1								
76	Keyless Entry												
-	Full Fiberglass Walk-in Door (Avail w/ Back-up Camera)		_									7.	
	Palm Handle	1	1										_
	OneMotion Handle			1	/								
	INTERIOR OPTIONS												
	Dark Gray Headliner	1	1	1	1			-			-		
-	Battery Powered LED Dome Light												
K	12V LED Dome Light				1			-		- 1			
11	Prop Switch for 12V Light			_									
	ActiveTilt for 12V Light			/									
	Rival LED Center Encased Rope Light												
	Rival LED Dual Encased Rope Lights							-		- 1			
	Clothes Rod												
₹M	.035 Aluminum Side Toolbox						-						
	.063 Diamond Plate Side Toolbox												
N	12V Power Strip		-			-	-					-	-
	EXTERIOR OPTIONS												
	Roof Tracks Only		-	-	-	-	-	-			-	-	-
	Yakima Skyline Towers w/ CoreBar Rack (Steel)							-					
Ų.	Yakima Skyline Towers w/ JetStream Rack (Aluminum)												
	HD Series Roof Rack (550lb Capacity)												
	Rival LED Light Bar (Replaces Front Vista Glass)												
	A.R.E. Rod Pods (8' 4")												
	A.R.E. Ascend Roof Basket					-		-	-				
R	AluRack Commercial Rack							-					
S	Holman Roof Rack					-		-	-				

NOTE: not all options are available for all trucks. A.R.E. maintains the right to add, delete, or change suppliers and/or designs of options when necessary to maintain or improve the overall quality without written notice. *Cannot guarantee watertight seal


LIMITED LIFETIME WARRANTY

A.R.E. warrants to you, the original retail purchaser of an A.R.E. brand fiberglass truck cap or cover, that the body will be structurally free from defects in material and workmanship for as long as you own the product and the original vehicle. The body includes the fiberglass shell and mounting rails only. A.R.E. warrants to you, the original purchaser, for as long as you own your cap that the exterior paint will not abnormally fade or peel due to material or workmanship defect faster than the original pickup it was installed on by an authorized A.R.E. retail dealer. For your specific warranty, please refer to the warranty document you received at the time of purchase.

CAP SPECIFICATIONS		MAXIMUM HEIGHT FROM BASERAIL	MINIMUM REAR Door Clearance	APPROXIMATE GROSS WEIGHT
7/72	Mini	19"	31.5"	190 lbs.
L/ LL	Full and Mid Size	23.5"	37"	215 lbs.
СХ	Mini	19"	34"	170 lbs.
ΓV	Full and Mid Size	23"	37.5"	200 lbs.
1417	Mini	24.5"	37"	175 lbs.
MX	Full and Mid Size	28.5"	41.5"	205 lbs.
14174	Walk-In Door	-	-	62 lbs.
OVERLAND	Mini	19"	33.5"	180 lbs.
UVLILLAND	Full and Mid Size	23"	36"	205 lbs.
T\M	Mini	28"	39"	180 lbs.
I VV	Full and Mid Size	31"	47"	215 lbs.
V _	Mini	19"	34"	175 lbs.
V	Full and Mid Size	23"	38.5"	200 lbs.
ЦΠ	Only available in	WEIGHT BATING	HD ROOF RACK	TOOLBOX
ПП	the CX and MX cap profiles	WEIGHT RATING	550 lbs.	200 lbs. per side

VISIT US ONLINE

Visit www.4are.com to learn more as well as see additional photos and videos on our products. You are also able to build your custom A.R.E. product with our Build Your Own feature - which takes you step-by-step through creating the perfect product for your needs.







WWW.4ARE.COM / 1.800.649.4ARE











P.O. Box 1100, Massillon, Ohio 44648
www.4are.com / 1.800.649.4ARE
contact@4are.com
www.facebook.com/aretruckcaps
@areaccessories
© A.R.E. Accessories, LLC., 2022

ATTN: STATE OF CALIFORNIA CONSUMERS

★ WARNING: Cancer and Reproductive Harm - www.P65Warnings.ca.gov.

Products in this brochure are subject to California Prop 65.

08427/208 5/2023

